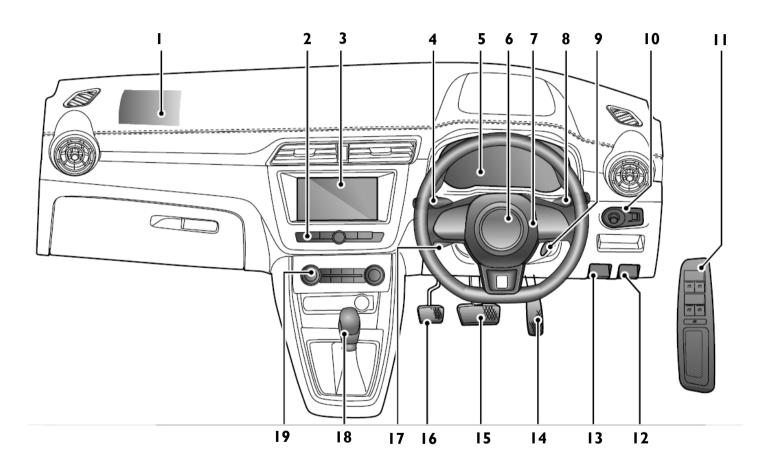
Interior Layout

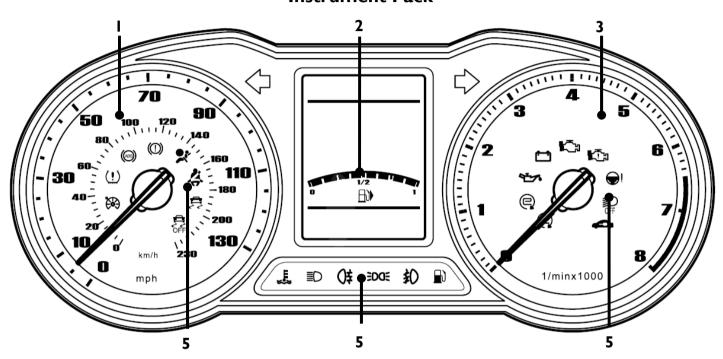


Interior Layout

- I. Passenger Airbag
- 2. Entertainment Controls
- 3. On Board Entertainment System
- 4. Direction Indicators/Main Beam Switch
- 5. Instrument Pack
- 6. Driver Airbag
- 7. Horn
- 8. Wiper/Washer Controls
- 9. Ignition Switch
- Headlamp Levelling & Mirror Adjustment Switch

- II. Window Controls
- 12. Fuel Filler Release
- 13. Bonnet Release
- 14. Accelerator Pedal
- 15. Brake Pedal
- 16. Clutch Pedal
- 17. Cruise Control and Automatic Speed Limiter Switch
- 18. Gear Shift Lever
- 19. Heater & A/C Controls

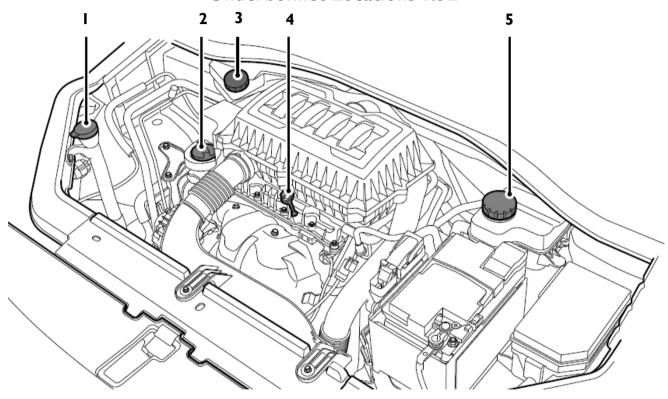
Instrument Pack



- 1. Speedometer Indicates road speed in miles and kilometres per hour
- 2. Information Centre Display Warnings, trip computer and driver information is communicated via this display.
- 3. Tachometer Indicates engine speed in revolutions per minute x 1000
- 4. Fuel Gauge The quantity of fuel in the tank is indicated by the number of segments illuminated.
- 5. Warning Lamp Displays

Please consult Owners Handbook for detailed warning light description and function

Underbonnet Locations 1.5L



- I. Washer fluid reservoir (blue cap)
- 2. Oil filler cap (black cap)
- 3. Brake fluid reservoir (yellow cap)

- 4. Oil dipstick (yellow)
- 5. Coolant reservoir (black cap)

Recommended Fluids, Capacities and Pressures 1.5L

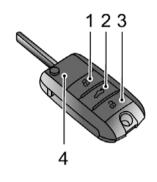
| Engine Oil | AI 5W-20 | 4.1 Litres |
|---------------------------------|---------------|-------------|
| Engine Coolant | Glycol (OAT) | 5.4 Litres |
| Transmission Fluid - Manual | MTF 94 | 1.8 Litres |
| Brake Fluid | DOT 4 | 0.85 Litres |
| Washer Fluid | Qx35 | 3 Litres |
| Air Conditioning Refrigerant, g | R1234yf | 520±25 |
| Air Conditioning Oil, ml | PS R I | 140 +/- 10 |
| Fuel Tank | | 48 Litres |
| | | |

Tyre Pressures (cold)

| Front | 15" | 2.3 bar (34 psi) | 17" | 2.3 bar (34 psi) |
|-------|-----|------------------|-----|------------------|
| Rear | 15" | 2.0 bar (30 psi) | 17" | 2.0 bar (30 psi) |

NOTE: For fully loaded conditions, the 15" rear tyre pressure should be increased to 2.6 bar (38 psi).

Remote Key, Ignition Switch and Starting



- I. Lock button
- 2. Tailgate release button
- 3. Unlock button
- 4. Remote Key

Position LOCK

- Insert or remove handset/key.
- Rotate steering wheel to activate lock.

Position ACC

- Stop the engine, the handset can not be pulled out.
- Limited electrical equipment operation (wipers etc).

Position ON

- All electrical equipment operation.
- Engine run after starting

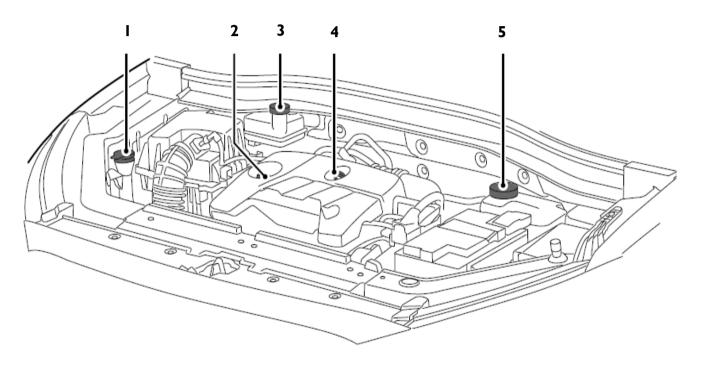
Position START

- Start the engine.
- Release the handset immediately after the engine is started, the ignition switch will return to position 2 automatically.



Please consult Owners Handbook for detailed starting description and function

Underbonnet Locations 1.0L



- I. Washer fluid reservoir (blue cap)
- 2. Oil filler cap (black cap)
- 3. Brake fluid reservoir (yellow cap)

- 4. Oil dipstick (yellow)
- 5. Coolant reservoir (black cap)

Recommended Fluids, Capacities and Pressures 1.0L

| Engine Oil | C3 5W-30 | 4.0 Litres |
|---------------------------------|---------------|-------------|
| Engine Coolant | Glycol (OAT) | 5.8 Litres |
| Automatic Transmission Fluid | AWI | 6.2 Litres |
| Brake Fluid | DOT 4 | 0.85 Litres |
| Washer Fluid | Qx35 | 3 Litres |
| Air Conditioning Refrigerant, g | R1234yf | 520±25 |
| Air Conditioning Oil, ml | PS R I | 80 +/- 10 |
| Fuel Tank | | 48 Litres |

Tyre Pressures (cold)

| Front | 15" | 2.3 bar (34 psi) | 17" | 2.3 bar (34 psi) |
|-------|-----|------------------|-----|------------------|
| Rear | 15" | 2.0 bar (30 psi) | 17" | 2.0 bar (30 psi) |

NOTE: For fully loaded conditions, the 15" rear tyre pressure should be increased to 2.6 bar (38 psi).